


LMP Quality Council Review Findings



**June 2022** 

This document summarizes our survey findings for policies and thresholds relating to critical values from hospitals within the Greater Toronto Area. This initial assessment into current critical values practices and thresholds will serve as a foundation for consensus recommendations related to critical values for clinical laboratories.

## Laboratories Policies Survey: key findings

All surveyed institutions follow a similar framework with regards to critical values policies:

- There is a defined list of tests that warrant having critical value(s) in place in consultation with clinical stakeholders
- Critical results are primarily flagged/identified by the Laboratory Information System (LIS)
- Laboratory staff are primarily responsible for immediate communication of critical values
- The minimum information to be communicated to clinical staff includes test name, test result and patient name, all of which must be read back to laboratory staff
- There is documentation of critical value communication primarily within the LIS

There is opportunity for improvement with respect to auditing and quality management for critical values systems across all institutions

- The frequency and stakeholders involved with periodic audits of critical values is not well-defined across institutions
- Few laboratories monitor quality indicators/measures such as:
  - Time elapsed between identification and receipt of critical results
  - Critical results flagging rates

## Critical Values Survey: key findings

Across 16 participating institutions, we identified a total of 93 tests within Biochemistry and Haematology/Coagulation with critical values - see page 7.

Of note, there was considerable variability for population-specific critical values across institutions.

• Characteristics used to define a specific population included: sample type, age, inpatient/outpatient status, anticoagulant status





LMP Quality Council Review Findings

Low Critical Value



**June 2022** 

The following tests are likely to be "harmonizable" with respect to critical values within the GTA as they displayed the least variability across institutions:

High Critical Value

Tobramycin, pre-dose

Vancomycin, pre-dose

LOW Critical Value	High Critical Value
pCO <sub>2</sub>	pCO <sub>2</sub>
pO <sub>2</sub>	Bicarbonate
Glucose	Calcium, total
Magnesium	Calcium, ionized
Osmolality	Osmolality
Sodium	Phosphate
Fibrinogen	Hemoglobin
Neutrophils	INR
	Platelets
	Gentamicin, pre-dose
	Phenobarbital
	Theophylline


## Summary and recommendations

This initial assessment into current critical values practices and thresholds has identified commonalities and differences across GTA hospitals. Although it is premature to provide recommendations on the "appropriate" critical values policies, these findings will serve as a foundation for subsequent consensus building with key stakeholders.

The ultimate goal will be to develop and disseminate standardized critical values policies wherever appropriate and possible for the GTA.



LMP Quality Council Review Findings



**June 2022** 

## **Blood Gas/Critical Care**

See page 7 for a one-page summary

Test		Low	High		
1031	N*	Range (min - max)	N*	Range (min - max)	
рН	31	7.00 - 7.26	31	7.50 - 7.99	
pCO <sub>2</sub> (mmHg)	19	20 - 31	19	50 - 70	
pO <sub>2</sub> (mmHg)	17	20 - 61	3	90 - 95	
Bicarbonate (mmol/L)	18	10 - 16	14	35 - 40	
Calcium, total (mmol/L)	20	1.40 - 2.00	20	2.99 - 3.50	
Calcium, ionized (mmol/L)	10	0.60 - 1.00	9	1.50 - 1.70	
Glucose (mmol/L)	32	2.2 - 3.0	39	16.7 - 30.0	
Lactate (mmol/L)	<3	N/A	14	2.4 - 5.6	
Magnesium (mmol/L)	16	0.30 - 0.50	14	1.20 - 6.05	
Osmolality (mOsm/kg)	7	250 - 251	8	320 - 349	
Phosphate (mmol/L)	9	0.30 - 0.70	4	2.99 - 3.49	
Potassium (mmol/L)	30	2.5 - 3.1	30	5.5 - 6.6	
Sodium (mmol/L)	16	120 - 125	16	150 - 160	

#### Legend

Considered harmonizable (see page 2)

Not considered harmonizable

<sup>\*</sup> If any institution reported more than one critical low/high value for a test in question, each one was counted as one critical value. For example, an institution reporting separate potassium critical high values for pediatrics and adults would have N=2.



LMP Quality Council Review Findings



**June 2022** 

## Critical Values Survey Summary Table

## **General Chemistry**

#### See page 7 for a one-page summary

Test		Low	High		
1631	N*	Range (min - max)	N*	Range (min - max)	
Ammonia (μmol/L)	<3	N/A	7	98 - 300	
Bilirubin, total (μmol/L)	<3	N/A	39	140 - 350	
Creatinine (µmol/L)	<3	N/A	13	300 - 600	
Iron (μmol/L)	<3	N/A	3	50 - 55	
Troponin-I (μg/L)	<3	N/A	3	0.40 - 0.50	
Urate (µmol/L)	<3	N/A	6	700 - 1200	

## **Hematology/Coagulation**

Test		Low	High		
1631	N*	Range (min - max)	N*	Range (min - max)	
aPTT (s)	<3	N/A	21	75 - 150	
Fibrinogen (g/L)	12	0.3 - 1.1	<3	N/A	
Hemoglobin (g/L)	29	50 - 80	23	200 - 200	
INR	<3	N/A	17	4 - 6	
Leukocytes (x10 <sup>9</sup> /L)	18	0.5 - 2.5	20	20 - 100	
Neutrophils (x10 <sup>9</sup> /L)	12	0.5 - 1.1	<3	N/A	
Platelets (x10°/L)	21	20 - 101	14	1000 - 1000	

#### Legend


Considered harmonizable (see page 2)

Not considered harmonizable

<sup>\*</sup> If any institution reported more than one critical low/high value for a test in question, each one was counted as one critical value. For example, an institution reporting separate potassium critical high values for pediatrics and adults would have N=2.



LMP Quality Council Review Findings



**June 2022** 

## Critical Values Survey Summary Table

## **Drugs/Toxicology**

See page 7 for a one-page summary

Test	<b>LOW</b> N* Range (min - max)		<b>High</b> N* Range (min - max)	
Acetaminophen (μmol/L)	<3	N/A	21	199 - 800
Amikacin (mg/L)	<3	N/A	<3	N/A
Carbamazepine (µmol/L)	<3	N/A	14	50 – 85
Digoxin (nmol/L)	<3	N/A	16	2.6 – 4.0
Ethanol (mmol/L)	<3	N/A	8	22 – 50
Gentamicin (pre-dose) (mg/L)	<3	N/A	7	1.8 – 5.0
Gentamicin (post-dose) (mg/L)	<3	N/A	9	8 – 20
Lithium (mmol/L)	<3	N/A	15	1.0 – 2.0
Phenobarbital (μmol/L)	<3	N/A	7	170 – 225
Phenytoin (µmol/L)	<3	N/A	16	55 – 120
Salicylate (mmol/L)	<3	N/A	20	2.0 – 4.0
Theophylline (µmol/L)	<3	N/A	8	109 – 140
Tobramycin (pre-dose) (mg/L)	<3	N/A	4	1.8 – 2.0
Tobramycin (post-dose or random) (mg/L)	<3	N/A	5	8 – 19
Valproate (µmol/L)	<3	N/A	15	693 – 1400
Vancomycin (pre-dose) (mg/L)	<3	N/A	10	20 – 80
Vancomycin (post-dose) (mg/L)	<3	N/A	13	50 - 80

#### Legend

Considered harmonizable (see page 2)


Not considered harmonizable

<sup>\*</sup> If any institution reported more than one critical low/high value for a test in question, each one was counted as one critical value. For example, an institution reporting separate potassium critical high values for pediatrics and adults would have N=2.





LMP Quality Council Review Findings



**June 2022** 

### **Authors**

### Compiled by: Dr. Felix Leung

Assistant Professor, Department of Laboratory Medicine & Pathobiology, University of Toronto Clinical Biochemist, Mount Sinai Hospital felix.leung@sinaihealth.ca

#### **Contributors**

#### Dr. Saranya K. Arnoldo

Assistant Professor, Department of Laboratory Medicine & Pathobiology, University of Toronto Clinical Biochemist, William Osler Health System saranya.arnoldo@williamoslerhs.ca

#### Dr. Daniel R. Beriault

Assistant Professor, Department of Laboratory Medicine & Pathobiology, University of Toronto Head of Biochemistry, Unity Health Toronto Daniel.Beriault@unityhealth.to

#### **Dr. Davor Brinc**

Assistant Professor, Department of Laboratory Medicine & Pathobiology, University of Toronto Clinical Chemist, University Health Network davor.brinc@uhn.ca

#### **Dr. Paul Yip**

Associate Professor, Department of Laboratory Medicine and Pathobiology, Sunnybrook Health Science Centre and University of Toronto paul.yip@utoronto.ca

This document was developed by the <u>Clinical Laboratory Quality Indicators and harmonization across</u> <u>the GTA hospitals</u> Working Group of the <u>Quality Council</u>, Department of Laboratory Medicine and Pathobiology, University of Toronto.



## **Biochemistry and Haematology Critical Values Survey Summary Table**

#### **Blood Gas/Critical Care**

Test	<b>L</b> ( N*	<b>DW</b> Range (min - max)	Hi N*	<b>gh</b> Range (min - max)
рН	31	7.00 - 7.26	31	7.50 - 7.99
pCO <sub>2</sub> (mmHg)	19	20 - 31	19	50 - 70
pO <sub>2</sub> (mmHg)	17	20 - 61	3	90 - 95
Bicarbonate (mmol/L)	18	10 - 16	14	35 - 40
Calcium, total (mmol/L)	20	1.40 - 2.00	20	2.99 - 3.50
Calcium, ionized (mmol/L)	10	0.60 - 1.00	9	1.50 - 1.70
Glucose (mmol/L)	32	2.2 - 3.0	39	16.7 - 30.0
Lactate (mmol/L)	<3	N/A	14	2.4 - 5.6
Magnesium (mmol/L)	16	0.30 - 0.50	14	1.20 - 6.05
Osmolality (mOsm/kg)	7	250 - 251	8	320 - 349
Phosphate (mmol/L)	9	0.30 - 0.70	4	2.99 - 3.49
Potassium (mmol/L)	30	2.5 - 3.1	30	5.5 - 6.6
Sodium (mmol/L)	16	120 - 125	16	150 - 160

### **General Chemistry**

Test	Lo	W	High		
	N*	Range (min - max)	N*	Range (min - max)	
Ammonia (µmol/L)	<3	N/A	7	98 - 300	
Bilirubin, total (μmol/L)	<3	N/A	39	140 - 350	
Creatinine (µmol/L)	<3	N/A	13	300 - 600	
Iron (μmol/L)	<3	N/A	3	50 - 55	
Troponin-I (μg/L)	<3	N/A	3	0.40 - 0.50	
Urate (µmol/L)	<3	N/A	6	700 - 1200	

#### Legend

Considered harmonizable (see page 2)

Not considered harmonizable

\* If any institution reported more than one critical low/high value for a test in question, each one was counted as one critical value. For example, an institution reporting separate potassium critical high values for pediatrics and adults would have N=2.

### **Hematology/Coagulation**

Test		.OW	High		
1691	N*	Range (min - max)	N*	Range (min - max)	
aPTT (s)	<3	N/A	21	75 - 150	
Fibrinogen (g/L)	12	0.3 - 1.1	<3	N/A	
Hemoglobin (g/L)	29	50 - 80	23	200 - 200	
INR	<3	N/A	17	4 - 6	
Leukocytes (x10 <sup>9</sup> /L)	18	0.5 - 2.5	20	20 - 100	
Neutrophils (x10 <sup>9</sup> /L)	12	0.5 - 1.1	<3	N/A	
Platelets (x10 <sup>9</sup> /L)	21	20 - 101	14	1000 - 1000	

### **Drugs/Toxicology**

Test	Low		High		
IGSL	N*	Range (min - max)	N*	Range (min - max)	
Acetaminophen (µmol/L)	<3	N/A	21	199 - 800	
Amikacin (mg/L)	<3	N/A	<3	N/A	
Carbamazepine (µmol/L)	<3	N/A	14	50 – 85	
Digoxin (nmol/L)	<3	N/A	16	2.6 – 4.0	
Ethanol (mmol/L)	<3	N/A	8	22 – 50	
Gentamicin (pre-dose) (mg/L)	<3	N/A	7	1.8 – 5.0	
Gentamicin (post-dose) (mg/L)	<3	N/A	9	8 – 20	
Lithium (mmol/L)	<3	N/A	15	1.0 – 2.0	
Phenobarbital (µmol/L)	<3	N/A	7	170 – 225	
Phenytoin (µmol/L)	<3	N/A	16	55 – 120	
Salicylate (mmol/L)	<3	N/A	20	2.0 – 4.0	
Theophylline (µmol/L)	<3	N/A	8	109 – 140	
Tobramycin (pre-dose) (mg/L)	<3	N/A	4	1.8 – 2.0	
Tobramycin (post-dose or random) (mg/L)	<3	N/A	5	8 – 19	
Valproate (μmol/L)	<3	N/A	15	693 – 1400	
Vancomycin (pre-dose) (mg/L)	<3	N/A	10	20 – 80	
Vancomycin (post-dose) (mg/L)	<3	N/A	13	50 - 80	